

SureCross[™] DX81P6 *Flex*Power[™] Supply Module

Delivers and manages dc voltage from six 3.6V dc lithium primary batteries



Features

- Wireless solution for powering a FlexPower™ Node and sensor devices
- Unique power management system to run the FlexPower Node and a device through switched power outputs for up to ten years, depending on the power requirements of the device and required update rates
- · Six 3.6V dc lithium "D" cell batteries
- IP67 sealed enclosure

FlexPower systems allow for a true wireless solution as the Node can be powered by battery power (3.6 to 5.5V dc). Battery life is application specific. Contact Banner Engineering's application engineers for a battery life calculation for your specific application.

For additional information and a complete list of replacement parts, please refer to Banner Engineering's website, www.bannerengineering.com/surecross.

Models

Model	Power	Batteries	Cable
DX81P6	3.6V dc Battery	Six 3.6V lithium "D" Cells	5-pin Euro Pigtail QD



MARNING . . . Not To Be Used for Personnel Protection

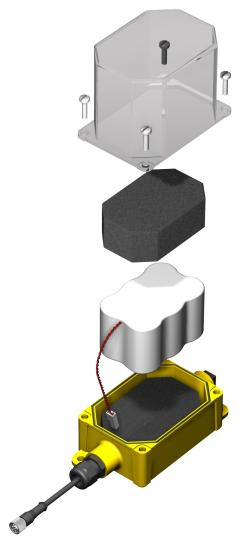
Never use these products as sensing devices for personnel protection. Doing so could lead to serious injury or death.

These sensors do NOT include the self-checking redundant circuitry necessary to allow their use in personnel safety applications. A sensor failure or malfunction can cause either an energized or de-energized sensor output condition. Consult your current Banner Safety Products catalog for safety products which meet OSHA, ANSI and IEC standards for personnel protection.



Printed in USA 01/08 P/N 131628 rev. B

SureCross™ DX81P6 FlexPower™ Supply Module



Battery Replacement

Battery Replacement

To replace the lithium "D" cell battery pack in the DX81P6 FlexPower™ battery kit,

- 1. Remove the four screws mounting the clear plastic battery pack cover to the housing.
- 2. Remove the cover and foam spacer.
- 3. Disconnect the discharged battery pack.
- 4. Remove the discharged battery pack and replace with a new battery pack. Caution: There is an explosion risk if the battery pack is replaced with an incorrect type.
- 5. After replacing the battery pack, allow up to 60 seconds for the device to power up.

Properly dispose of the used battery packs according to local regulations by taking it to a hazardous waste collection site, an e-waste disposal center, or any other facility qualified to accept lithium batteries.

As with all batteries, these are a fire, explosion, and severe burn hazard. Do not burn or expose them to high temperatures. Do not recharge, crush, disassemble, or expose the contents to water.

Replacement battery pack model number: BWA-BATT-002. For pricing and availability, contact Banner Engineering.

Hookup Diagram

Only SureCross™ *Flex*Power™ DX80 devices may be powered from this supply.

5-pin M12 Quick Disconnect Pinout



	3	Blue	dc common (GND)
ĺ	5	Gray	3.6 to 5.5V dc

SureCross™ DX81P6 FlexPower™ Supply Module

Specifications

General

Mounting	#1/4 or M7 (M7 hardware included)
M7 fasteners – Max. Tightening Torque	0.56 N•m (5 in•lbf)
Case Material	Polycarbonate
Weight	0.98 kg (2.15 lb.)
External Cable Glands	One 1/2 NPT type
Cable Glands, Max Tightening Torque	0.56 N•m (5 in•lbf)
Connections	PVC cable; 5-pin Euro-style 150mm Pigtail QD
Estimated Life	114,000 mA hours

Environmental

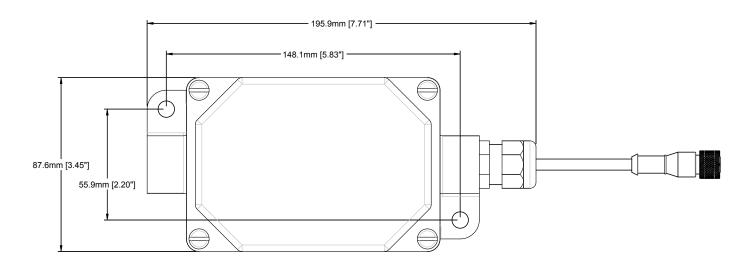
Environmental Rating*	IEC IP67; NEMA 6
Operating Temperature**	-40 to +85° C (Electronics)
Operating Humidity	95% max. relative (non-condensing)
Radiated Immunity	10 V/m, 80-2700 MHz (EN61000-6-2)
Shock and Vibration	IEC 68-2-6 and IEC 68-2-7 Shock: 30g, 11 millisecond half sine wave, 18 shocks Vibration: 0.5 mm p-p, 10-60 Hz

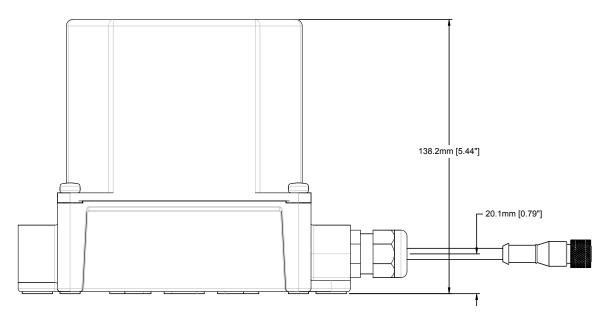
^{*} Please refer to the SureCross™ DX80 Wireless I/O Network product manual, Banner p/n 132607, for installation and waterproofing instructions.

^{**} Operating the devices at the maximum operating conditions for extended periods can shorten the life of the device.

SureCross[™] DX81P6 FlexPower[™] Supply Module

Dimensions





The manufacturer does not take responsibility for the violation of any warning listed in this document.



CAUTION . . .

Make no modifications to this product.

Any modifications to this product not expressly approved by Banner Engineering could void the user's authority to operate the product. Contact the Factory for more information.

Always use lightning arrestors/surge protection with all remote antenna systems to avoid invalidating the Banner Engineering Corp. warranty. No surge protector can absorb all lightning strikes. Do not touch the SureCross device or any equipment connected to the SureCross device during a thunderstorm.

WARRANTY: Banner Engineering Corp. warrants its products to be free from defects for one year. Banner Engineering Corp. will repair or replace, free of charge, any product of its manufacture found to be defective at the time it is returned to the factory during the warranty period. This warranty does not cover damage or liability for the improper application of Banner products. This warranty is in lieu of any other warranty either expressed or implied.

All specifications published in this document are subject to change. Banner reserves the right to modify the specifications of products, prior to their order, without notice. Banner Engineering reserves the right to update or change documentation at any time. For the most recent version of any documentation, please refer to our website: www.bannerengineering.com. © 2007 Banner Engineering Corp. All rights reserved.

P/N 131628 rev. B